



SONDERHOFF 3E SIL

Dosing cell with optional shuttle table for the processing and dosing of 2K silicone systems



The new SONDERHOFF 3E SIL with DM 50x technology

Dosing cell with the highest process stability for automated sealing, bonding and potting of 2K silicone systems

The SONDERHOFF 3E SIL dosing cell is a low-pressure mixing and dosing machine that is intended for use with 2-component silicone material systems for seal foaming, bonding and potting industrial parts. The liquid, medium- and high-viscosity 2K silicone systems undergo exact processing, dynamic homogeneous mixing and precise dosing and are applied to the parts in a fully automatic process using FIPFG technology (formed-in-place foam gasket).

The 3E SIL was designed as a modern, compact dosing machine for standard applications and for the most frequently used application conditions.

In addition to the 3E SIL, we offer two other machine types. These are the 3E PUR for 2K polyurethane systems and the 3E FLEX as an expandable dosing cell for optional configurations.

All three machine types of the 3E dosing cell are equipped with DM 50x technology and different precision mixing heads from the MK 800 series, which feature impressive innovative improvements. They ensure maximum process stability for the fully automatic dosing of the 2K material systems used. An attractive entry price enables very short payback periods, and the high degree of standardization also shortens delivery times.

Optimized process evaluation and control.

The 3E SIL dosing cell is equipped with the precision mixing head MK 825 PLUS. The sensors installed in the mixing head measure a wide range of data for continuous monitoring and compliance with critical process parameters. The machine operator therefore has access to a comprehensive data-base. It enables preventive maintenance of wearing parts.

The automatic logging of all system, material and process data ensures the transparency of the production sequence at any time.

Furthermore, we offer various technical services that ensure continuously high machine availability.







Mixing head MK 825 PLUS

MK 825 PLUS precision mixing head with high-pressure water rinsing

PAGE 10



2

Linear robot

The 3-axis linear robot ensures repeatable guidance of the mixing head over the component being processed.

PAGE 8



3

Control cabinet

The control electronics, servo and safety engineering, and the industrial PC are installed in an air-conditioned switch cabinet.

PAGE 14





Operation & programming via the Sonderhoff user interface

The multi-functional MP 2 Mobile Panel with touchscreen (10.1" WXGA TFT) for programming and operating the dosing machine.

PAGE 16







Lifting door

Lifting door with safety monitoring for manual closing and opening of the mixing head travel area in the dosing cell ensures the CE conformity of the dosing system.

PAGE 9





Dosing components and material containers

At the front left side are e.g. the precision gear pump, the high-pressure water unit for mixing head rinsing, and the material pressure tank for the A and B components.

PAGE 12





Filling shot and rinse water tanks

At the front right side is the opening for removing the filling shot and rinse water tanks.

PAGE 15



Shuttle / sliding table (optional)

Two alternately operated manual mounting plates

PAGE 18



The compact class for 2K silicone applications

Place, plug & work!

With the dosing cell SONDERHOFF 3E SIL (Economic, Efficient & Ecological), you can get to work right away:

Place, plug & work!

Once the 3E SIL is removed from its transport container, production can start without much preparation. Power, water and compressed air just have to be connected and the two material components of the chosen 2K silicone system filled into and prepared in the separate material pressure tanks. With the 3E SIL, even small and medium quantities can be produced very economically.

The dosing machine is equipped with a manually operated lifting door. Accordingly, the machine is CE-compliant, so that no additional safety fences or light barriers are required - this boosts efficiency, saving space and costs.






The dosing cell is designed in such a way that it can be delivered in a container, fully assembled as a single unit, and only needs to be set up and connected at its installation location.



The dosing cell is removed from the transport container, set up and connected: place, plug & work. All features are arranged on a single chassis so that the dosing cell can be changed over very easily in production.



The dosing cell requires very little space, just approx. 9 m², and can be used flexibly as a production island.

SONDERHOFF 3E SIL

Cellular mixing and dosing machine for processing and dosing 2K SIL systems



The SONDERHOFF 3E SIL dosing cell comprises the MK 825 PLUS precision mixing head for two material components with high-pressure water rinsing for mixing chamber cleaning. In the mixing head the material components are mixed dynamically and precisely dosed for application on the part. The MK 825 PLUS is designed for the dosing of 0.2 to 3.0 g/s with a continuously adjustable mixing ratio of 10:1 to 1:2.

The mixing head is precisely guided within the travel range of $2,500 \times 1,250 \times 250$ mm (x/y/z) by a 3-axis linear robot integrated into the cell. The linear robot with toothed-belt drive is characterized by its good stiffness. This allows the mixing head to be guided over the part being processed with very high repeatability.



Half-open lifting door showing the MK 825 PLUS precision mixing head and the energy chain



MK 825 PLUS precision mixing head

Operating the dosing machine 3E SIL

The machine operator places one or more parts on the prepared workpiece holder within the working area of the dosing cell. He then closes the lifting door with a hand lever at the front of the machine. The fully automatic application of material to the part can start. For this purpose, the CNC-controlled MK 825 PLUS precision mixing head moves over the part contour.





To remove one or more parts after the dispensing process, the machine operator opens the lifting door using either the hand strap mounted there or the lever.

The MK 825 PLUS

2-component mixing head with high-pressure water rinsing and dynamic mixing


DESCRIPTION OF THE MK 825 PLUS

- Sensor-controlled 2-component mixing head with high-pressure water rinsing and dynamic mixing for liquid to highly viscous polymeric reaction materials for seal foaming, bonding and potting processes
- High-pressure water rinsing for ecological cleaning of the mixing system using high-pressure needle valves for rinsing water injection
- Alternative: Component rinsing (for the use of non-reactive material components)
- Servopneumatically and hydromechanically controlled precision recirculation valves for precise dosing
- Can also be equipped with stub lines for bonding or potting applications
- Weight-reduced construction of a modular design, blue-gray anodized
- Size-optimized, functional V design to increase the degrees of freedom
- Robust and maintenance-free design made of high-strength aluminum alloy and chrome steel
- Direct stack injection of the components
- Electronically adjustable mixer speed
- Special mixer design enables gentle material mixing
- Blowing air needle valve for drying the mixing system
- Low-drip, low-maintenance nozzle shut-off system STOP-DROP DVS 3
- Simple stroke adjustment by means of an adjusting wheel
- Material pressure measurement on the dosing valve
- Mixing chamber temperature sensor



TECHNICAL DATA*	MK 825 PLUS
Dimensions (H x W x D) 2K mixing head	248 x 204 x 151 mm
Operating pressure	up to approx. 20 bar
Discharge rate	0.2 to 3.0 g/s
Dispense Accuracy	±1 %
Mixing head weight	approx. 5.5 kg
Mixing ratio	continuously adjustable from 10:1 to 1:2
Selectable mixer speed	continuously adjustable from 1 – 4,500 rpm
Viscosity processing range	Material component A: 1,000 – 100,000 mPas (*) Material component B: 200 – 1,000 mPas (*)

 $^{^{\}star}$ Depending on the mixing ratios, material viscosities and the selection of pumps, hoses and mixing elements.



Dosing machine components and material containers

Top precision and user-friendly maintenance

In the SONDERHOFF 3E SIL dosing cell, the dosing machine components are mounted on the side of the cell. This is where e.g. the precision gear pumps, compressed air connection and dryer, and the maintenance unit and high-pressure water unit for mixing head rinsing are located. The double-walled material pressure tanks with optimized sizes for the symmetrical mixing ratios of the A and B components of the 2K silicone systems are also installed here. The material pressure tanks are equipped with various sensors, indicating whether the pressure tank is empty or needs to be refilled. For the material pressure tanks, an extension with a refilling station for automating the material supply is possible on request. For that case there is an overfilling protection mechanism on the pressure tanks.

MATERIAL PREPARATION FOR THE 3E SIL

- Material pressure tank with fill-level sensors, safety pressure valve (TÜV type-tested), overfilling protection and shut-off ball valve, with compressed air fittings and compressed air reducing valves for pre-pressure regulation of the tank pressures
- 44 I material pressure tank, double-walled, chrome-nickel steel for material component A
- 44 I material pressure tank, double-walled, chrome-nickel steel for material component B
- Wire mesh filter cartridges and plate gap filters
- Three-phase agitator running at 99 rpm for tank A
- Automatic air loading
- Optional: Material supply through refilling stations for containers from 20 to 1,000 liters
- Precision gear pumps: Delivery rate 0.75 ccm/rev for the A and B components of the 2K silicone systems
- Hose package: Steel-coated PTFE high-pressure hoses for the A and B components with stainless steel VA fittings, recirculation hose package



ELEVATOR: Automatic drum refilling station with lifting device and controlled agitator for liquid and thixotropic products (e.g. polyols)



SUPPLY TAP: Automatic drum refilling station for low-viscosity products (e.g. isocyanates)





Compressed air connection, dryer and maintenance unit



Peltier unit for cooling the MK 825 PLUS precision mixing head



Material pressure tank with optimized dimensions for symmetrical mixing ratios



Agitator for homogenization of the A component



High-pressure water unit for effective and ecological mixing head rinsing



Precision gear pumps with 0.75 ccm/rev delivery rate of the A and B components of the 2K silicone systems



Overfilling protection for the use of an optional refilling station



Capacitive sensors for filling level regulation

Control cabinet


The expandable future-proof control center

The switch cabinet is the expandable future-proof control center of the SONDERHOFF 3E SIL dosing cell with DM 50x technology. It includes the electrical distribution as well as the control and safety technology for the dosing machine and the CNC control of the 3-axis linear robot installed in the cell.


With the programmable safety logic, adjustments to the safety function are now simple and quick to implement. The safety functions of the 3-axis linear robot's servo axes are fully integrated into the safety logic and can therefore also respond very quickly to safety events. The digital EnDat encoders of the servo motors ensure very precise path behavior of the servo axes when moving the mixing head. The power supply of the servo controllers is provided by a central module, which also handles the communication of the control system.

CONTROL CONCEPT

- Servo technology with integrated safety logic
- Safe Limited Speed / Safety Modules
- Modular B & R branded "IPC control system" with Powerlink
- VPN router for remote maintenance (remote collaboration)
- Cooling device for switch cabinet temperature control
- Clock timer with automatic switch-on
- EMERGENCY STOP switch-off with a tried-and-tested safety concept, realtime-capable bus system
- Switch cabinet mounted on the common dosing cell chassis
- Data backup by means of USB stick or via LAN
- Data storage for operating system and system programs
- Safety deactivation on the lifting door



VPN router for remote maintenance (remote collaboration)



Safe Limited Speed / Safety Modules



Modular B & R "IPC control system" with Powerlink



Cooling device for switch cabinet temperature control



Servo technology with integrated safety logic



Right side of the SONDERHOFF 3E SIL dosing cell shows the switch cabinet attached to the cell chassis for controlling the dosing machine, to the left of which you see the holder for the MP 2 mobile panel, and to the right the opening for removing the filling shot and rinse water containers



Multi-functional MP 2 mobile panel

Convenient operation and working



MP 2 mobile panel and above it the operating mode control panel, e.g. key switch for operating mode preselection with selection for the operating modes of Setup / Stand-by / Manual / Automatic, warning lights and EMERGENCY STOP, part of the tried-and-tested SONDERHOFF SAFETY concept.

The SONDERHOFF 3E SIL dosing cell is designed to enable the operator to perform a wide variety of tasks easily and safely. The system is operated via the easy-to-use, multi-functional Sonderhoff MP 2 mobile panel with integrated 10.1" touchscreen. This makes the contour programming of components significantly simpler.

The MP 2 mobile panel continuously provides information on the performance status of the system and the process data recorded. This ensures traceability of the preceding production process at all times. In addition, the sensor system installed in the dosing machine continuously supplies measurement data on the factors influencing the production process, which can be prognostically evaluated and proactively readjusted.

EQUIPMENT FEATURES

- Multi-functional MP 2 mobile panel with integrated touchscreen (10,1" WXGA TFT)
- Intuitive operation with programmable keys, function keys and touch keys
- Display language options for DE, EN, ESP, IT, F & CHIN, further languages upon request
- Modular IPC control system in the switch cabinet with Powerlink
- Selection for Setup / Stand-by / Manual / Automatic operating mode
- Recipe management
- Operator password protection selectable on 4 levels
- Programmable pot life monitoring and dosing quantity preselection, as well as automatic rinsing and material conditioning (air loading, stirring, etc.)
- Automatic and spontaneously available flow rate adjustment through pressure regulation
- Preparation of automatic refilling
- Component pressure monitoring, digital component pressure display

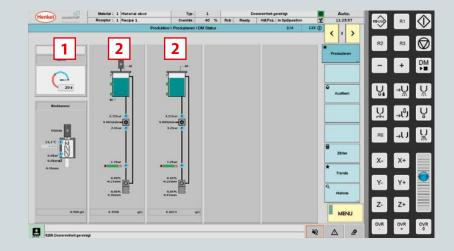
Visualization of the user interfaces

Intuitive system operation and simple evaluation of machine parameters

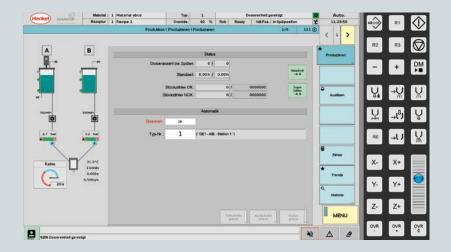
The user interface of the MP 2 mobile panel provides continuous information on the performance status of the dosing cell and the process status of the processing according to the predefined dosing program. Due to the high level of detail of the display, the machine operator can always take corrective action and adjust the process parameters of the system if necessary. The use of universally comprehensible symbols on the operating keys simplifies operation. Clear menu layouts, the use of colored graphics, and the clear structuring of different functions in the operating menu enable intuitive operation and programming of the dosing system.

Overview of the menu structure:

- **First column:** Reactivity of the material (pot life in seconds) for active material components, plus detailed information on the mixing chamber and agitator
- Columns 2-3: Overview of the two material components, display of the filling level in the pressure tank, line pressure upstream of the pump, speed of pump, line pressure downstream of the pump, component pressure at the valve, recirculation control value in %, recirculation valve offset in mm, recirculation status, dosing control value in %, dosing valve offset in mm, current component dosing rate (g/s)



Shows the two material components, the tank level, the pump speed, the line pressure downstream of the pump, the mixing head temperature, the dispensing time (seconds), the discharge line (g/s) and the reactivity of the material (pot life in seconds)



SONDERHOFF 3E SIL with optional shuttle table

Supply and removal of parts via alternating shuttle mode



The SONDERHOFF 3E SIL dosing cell offers an attachable sliding table with manually shifting mounting plates as an alternative option for placement and processing of industrial parts for sealing, bonding, or potting. With this solution, a machine operator loads the two pick-up plates with the components in an alternating sequence. The components are positioned in workpiece fixtures, which are mounted on the pick-up plates made of coated multiplex.

The machine operator pushes the pick-up plates into the working area of the dosing cell and closes the lifting door. He then starts the dosing process.

Alternating shuttle mode

The machine operator positions the parts on the prepared workpiece fixtures fastened on the mounting plates, while in the dosing cell, with the lifting door closed, the CNC-controlled mixing head applies sealing material to the parts positioned on the other sliding table.





After the dispensing application, the machine operator opens the lifting door and pulls the sliding table with the finished parts out of the working area for removal.

SONDERHOFF 3E SIL with optional shuttle table

Sliding table with connected mounting plates for oversized components




For material application on oversized components, the two mounting plates can be connected to form a single large sliding table.





The two mounting plates are connected by couplers to form one large sliding table.



In order to be able to produce oversized components with a maximum dimension of 2,500 x 1,250 x 250 mm (x/y/z), the two sliding table plates are joined together to form one large mounting plate.

LINEAR ROBOT	
Max. travel speed	15 m/min
Max. acceleration	2 m/s²
Repetition Accuracy	+/- 1 mm
Travel range x/y/z	2,500 x 1,250 x 250 mm

Automatic refilling stations

Accurate refilling for a continuous supply of material

The 3E SIL dosing cell can optionally be equipped with a refilling station for automatic material supply. This ensures material-specific preparation, homogeneous consistency and a continuous supply of materials to the component containers of the mixing and dosing system – without exposure to or contamination of the products to be filled. The BIG ELEVATOR and ELEVATOR refilling stations have an automatic lifting device for improved ease of operation and greater operational and system safety. Production interruptions are therefore a thing of the past.

The stations are controlled via the mixing and dosing system. Capacitive sensors monitor the filling level in the material pressure tanks. A choice of unregulated and regulated agitators with adjustable speed ranges and a programmable timer are available to ensure optimal homogenization of the reaction materials. All refilling stations can be equipped with different stirring elements, depending on the material. Existing production plants can be retrofitted.

EQUIPMENT FEATURES

- Column with drum lid lift, or alternatively with pump holder (ELEVATOR models)
- The drum lid lifting device is moved pneumatically. (ELEVATOR models)
- Optional material conditioning by means of an electric geared agitator with agitator shaft and agitator blade
- Agitator programming with clock timer built into the switch cabinet of the refilling station
- Pneumatic piston pumps or diaphragm pumps, adaptable
- Hose package for connection to the mixing and dosing system
- Drip tray with grating (option)
- Pump and hose set for larger application capacities (optional)

SPECIFICATIONS		
Paint coating		2K textured paint RAL 7035 (light gray) / RAL 3020 (red)
Piston pump ratio		from 5:1 to 10:1/from 10:1 to 55:1
Agitator speed	With the unregulated version:	23 rpm at 0.18 kW
	With the regulated version:	20 – 150 rpm at 1.5 kW; alternatively: 30 – 300 rpm at 3.0 kW

VARIANTS	
BIG ELEVATOR	Automatic container refilling station with agitator (0.18 kW), unregulated, without pump; Automatic container refilling station with agitator (1.5 kW or 3 kW), regulated, without pump
ELEVATOR	Automatic drum refilling station with agitator (0.18 kW), unregulated, with piston pump; Automatic drum refilling station with agitator (1.5 or 3 kW), regulated, with piston pump
SUPPLY TAP	Automatic drum refilling station with piston or diaphragm pump







BIG ELEVATOR

Automatic container refilling station with lifting device and optional regulated or unregulated agitator for liquid and thixotropic products (e.g. polyols)

ELEVATOR

Automatic barrel refilling station with lifting device and optional regulated or unregulated agitator for liquid and thixotropic products (e.g. polyols)

SUPPLY TAP

Automatic drum refilling station for low-viscosity products (e.g. isocyanates)

SONDERHOFF 3E: Economic - Efficient - Ecological

SPECIFICATIONS

CONTROL CONCEPT

- Multi-functional MP 2 mobile panel with integrated touchscreen (10,1" WXGA TFT)
- Intuitive operation with programmable keys, function keys and touch keys
- Display language switching for German, English, French, Spanish, Italian, Chinese. Further languages on request.
- Modular B & R branded "IPC control system" with Powerlink in the switch cabinet
- EMERGENCY STOP switch-off with a tried-and-tested safety concept, realtime-capable bus system
- Safety deactivation on the lifting door
- Switch cabinet mounted on the joint dosing cell chassis, with air-conditioning unit for temperature control of the switch cabinet
- Selection for Setup / Stand-by / Manual / Automatic operating mode
- Strand identification
- VPN router, data connection for remote diagnostics and maintenance
- Recipe management
- Operator password protection selectable on 4 levels
- Programmable pot life monitoring and dosing quantity preselection, as well as automatic rinsing and material conditioning (air loading, stirring, etc.)
- Automatic and spontaneously available flow rate adjustment through pressure regulation
- Preparation of automatic refilling
- Component pressure monitoring, digital component pressure display
- Clock timer with automatic switch-on
- Data backup by means of USB stick or via LAN
- Data storage for operating system and system programs

MATERIAL PROCESSING

- Mixing ratio: from 10 : 1 to 1 : 2, continuously adjustable
- Application rate: from 0.2 to 3.0 g/s (*)
- Selectable mixer speed: continuously adjustable from 1 4,500 rpm
- Pressure monitoring for material supply of the pump
- Viscosity processing range: A component: 1,000 100,000 mPas (*); B component: 200 1,000 mPas (*)

 $(*)\ depending\ on\ the\ viscosity\ and\ mixing\ ratio\ /\ other\ application\ rates\ and\ viscosities\ on\ request$

PRECISION GEAR PUMPS

- A component: 0.75 ccm/rev.
- B component: 0.75 ccm/rev.

HOSE PACKAGE

- Steel-coated PTFE high-pressure hoses for the A and B components with stainless steel VA fittings
- Recirculation hose package

MIXING HEAD

SONDERHOFF MK 825 PLUS with recirculation and high-pressure water or component rinsing

MATERIAL PREPARATION

- Material pressure tank with fill-level sensors, safety pressure valve (TÜV type-tested), overfilling protection and shut-off ball valve, with compressed air fittings and compressed air reducing valves for pre-pressure regulation of the tank pressures
- 44 I material pressure tank, double-walled, chrome-nickel steel for the A component
- 44 I material pressure tank, double-walled, chrome-nickel steel for the B component
- Wire mesh filter cartridges and plate gap filters
- Three-phase current agitator running at 99 rpm for tank A
- Automatic air loading
- Material supply through refilling stations for containers from 20 to 1,000 liters

PNEUMATICS (OPTIONAL)

 Pneumatic system with filter pressure reducer, maintenance unit with pressure monitoring and valve cluster for controlling the pneumatic consumers

LINEAR ROBOT

- Max. travel speed 15 m/min
- Max. acceleration 2 m/s2
- Repeat accuracy: ± 1 mm
- Travel range x/y/z: 2,500 x 1,250 x 250 mm

DRIVE TECHNOLOGY

- Pump drive power: 0.6 kW
- Mixing head drive power: 0.6 kW
- Pump drive speeds: 1 400 rpm
- Mixing head drive speeds: 1 4,500 rpm
- Speed-controlled servo gear motor with speed display and adjustment on the display


CONNECTION VALUES

- Electrical system: Design according to EN 60 204-1
- Power supply: 3 x 400 V, 50 Hz (voltage adjustment, 60 Hz version available at extra charge)
- Rated power: approx. 10 kVA
- Ø consumption: approx. 4 kVA
- Compressed air connection value: approx. 150 l/min at 6 –7 bar
- Water connection value: approx. 13 I/min at at least 4 bar

GENERAL

- Dimensions W/H/D approx. 4,217 x 2,065 x 2,130 mm
- Work surface made of coated multiplex board
- Chassis in a compact design, powder-coated
- Weight of the 3E SIL dosing system approx. 1,500 kg
- Compressed air dryer
- Rinsing and filling shot container
- Spare parts packages

Measurements of the Dosing Cell 3E SIL



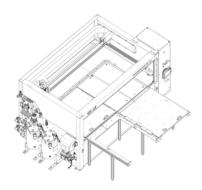
Front view



Top view



Side view



Combined service package for the all-round service

Interaction of pro-active inhouse service, experienced on-site service and quick response online service

The productivity of a machine is significantly determined by its reliable availability. This is why we ensure the intelligent minimization of error-related downtimes and maintenance-related production interruptions.

To this end we can offer you various forms of maintenance and servicing for our dosing machines – from on-site maintenance to the preventive maintenance of machines at regular intervals, to the even more effective approach of predictive maintenance using sensor-based data collection, with subsequent analysis and evaluation.

Our service package is a further reliable pillar of our system solutions. It contains:

- a risk analysis
- pro-active inhouse service
- skilled on-site-service
- quick response online service (remote collaboration)
- spare parts supply

With this package, we support you in the reliable planning and execution of your production processes and predictive maintenance.

Inhouse service: Proactive service is the best protection against machine downtimes

The Inhouse Service forms the basis of our after-sales services. Here, all services are provided that can be planned in advance through predictive maintenance and which ensure continuous machine operation. Key elements here are the risk analysis of your dosing machines during ongoing production and our associated consulting service for perspective production planning.

Online service: Distance no longer matters

With the Remote Collaboration offer, we use audio, video and machine data communication via a VPN connection for our services in order to support you directly and quickly in an emergency. This enables us to discuss specific tasks with you and eliminate any operating errors. This service can also be used for online training, which reduces the cost and time required for this.

On-site service: We will be happy to come to you!

We can provide you with on-site support in the form of a wide range of services from our service technicians:

- Commissioning of machines
- Creation of complex dosing programs
- Machine inspection according to cost or with service contract
- Machine repairs
- Machine relocation for production site changes
- On-Site Training

Service contract and spare parts supply

By concluding a service contract, you receive optimum support for your production – from regular checks of the optimum functionality of your dosing system, to a system inspection using original spare parts from our high-bay warehouse, to machine repair and rapid assistance in the event of damage.





Inhouse service On-site service





Online service Service contract



spare parts supply



This is why you should use FIP technology in your production process

Advantages of the Formed-In-Place technology

- Sealing standard in many industrial sectors
- Highly accurate material application controlled by contour robots
- Processing and full curing at room temperature
- Perfect coordination of the material system and dosing system
- Suitable for 2D and complex 3D part geometries
- More efficient use of materials compared to punched seals
- Cheaper compared to 2-C injection molding, as there are no tooling costs
- High degree of future viability, due to suitability for use in a wide variety of industries & applications

Advantages of our mixing and dosing machines

- Combination of processes (bonding, foaming, caulking, potting)
- High flexibility of the dosing system
- Simple, intuitive operation
- Automatic material preparation incl. handling
- High dosing and repeat accuracy
- Short machine downtimes and cycle times
- Fine-cell foam structure due to dynamic mixing
- Reproducible foam quality
- Ecological high-pressure water rinsing
- Easy maintenance

Advantages of our FIPFG foam gaskets

- More cost-effective than compact systems due to lower foam density
- Seamless seal / hardly visible coupling point
- Compensation of component tolerances
- Good resilience
- Multiple compression and release processes possible
- Broad range of properties / wide variety of recipes
- Individually adaptable recipes
- Good form fit to the component contour
- Resistant to moisture, dust, temperature & media
- Flame-retardant according to UL 94
- IP classes up to IP 68 or NEMA 4 to 6 and NEMA 12
- Special PU foam with low VOC emissions
- Very fast reacting PU foam (Fast-Cure)

Perfectly coordinated solutions for material, machine and contract manufacturing from a single source

With the Sonderhoff brand, Henkel has many years of experience in the manufacture of customized 2-component sealing systems, mixing and dosing machines and, as a process expert, the know-how for application-specific material application.


With the Sonderhoff portfolio, we offer you the advantages of a system provider from a single source and the solutions for your technical and commercial challenges.

We ensure efficient production processes in line with the requirements of fully automated series production and are available to you worldwide with our service staff.

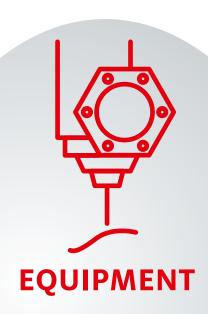
If you want to benefit from all the advantages for your production flexibly, quickly, easily and without having to invest in your own procurement, we can take over the sealing of your parts from experts at one of our contract manufacturing locations worldwide. There, the spectrum ranges from prototype sampling and small series to series production on a production scale.

The choice is yours!

You can either opt for our all-inclusive package, consisting of material, machine, and contract manufacturing, supported by application advice, sampling and training. Or you can choose the individual solutions that suit you best. We combine our products and services from a single source to provide you with the optimum solution for your requirements profile.



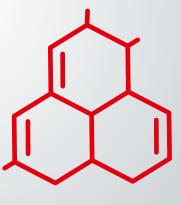
Flexibility & Precision



Automation Solutions



URING



MATERIALS

Customer-specific solutions – worldwide and for many industries

The Henkel specialists for the Sonderhoff portfolio are available globally



Every year, more than 300 million seals are manufactured in more than 50 countries using products from Henkel's Sonderhoff portfolio. At our Centers of Expertise and Regional Hubs, our specialists offer application engineering advice, e.g. on the selection of a suitable material system and the sampling of your components, as well as project management for dosing systems and automation. You will receive training from us on how to use the FIPFG technology and we will support you with the selection of spare parts and a regular service offering. Furthermore, we will be pleased to take over parts of your production for you – from small to large series – at our subcontracting locations.

Sales staff at all other Henkel locations worldwide will also be happy to answer any questions and provide you with further information on our sealing, bonding and potting solutions. We look forward to hearing from you.



Henkel Corporation

One Henkel Way Rocky Hill, CT 06067 United States Tel.: +1 860 571 5100 Fax: +1 860 571 5465

www.henkel-northamerica.com www.henkel-adhesives.com www.sonderhoff.us Get in contact with us



The data contained herein are furnished for information only and are believed to be reliable. We cannot assume responsibility for the results obtained by others over whose methods we have no control. It is the user's responsibility to determine suitability for the user's purpose of any production methods mentioned herein and to adopt such precautions as may be advisable for the protection of property and of persons against any hazards that may be involved in the handling and use thereof. In light of the foregoing, Henkel Corporation specifically disclaims all warranties expressed or implied, including warranties of merchantability or fitness for a particular purpose, arising from sale or use of Henkel Corporation's products. Henkel Corporation specifically disclaims any liability for consequential or incidental damages of any kind, including lost profits. The discussion herein of various processes or compositions is not to be interpreted as representation that they are free from domination of patents owned by others or as a license under any Henkel Corporation patents that may cover such processes or compositions. We recommend that each prospective user test his proposed application before repetitive use, using this data as a guide. This product may be covered by one or more United States or foreign patents or patent applications. The information, product features and pictures contained in this brochure are intended exclusively as a technical guide. Henkel is not responsible for any technical changes or print / typographical errors. Reproduction in whole or in part is prohibited without the prior written consent of Henkel AG & Co. KGaA. Except as otherwise noted, all marks used are trademarks and / or registered trademarks of Henkel and its affiliates in Germany, the U.S., and elsewhere.

© 2022 Henkel AG & Co. KGaA. All rights reserved